# Day in the Life of a Spinal Nurse

- ▶ Presented by
- **►**Maree
- **▶**Debbie
- **▶**Brenda
- **►**Michelle





## **Spinal Unit Overview:**

Burwood Spinal Unit is a 26-bed rehabilitation unit. It is a unit that has both acute and arranged admissions for spinal cord injuries. Alongside the spinal unit we have a transitional rehabilitation unit which is a 4-bed unit. Transitional rehabilitation is a 4-week programme to help patients transition from a hospital environment to home environment. Burwood Spinal Unit covers a geographical area of the entire South Island and the lower half of the North Island (Taranaki to Hawkes Bay and below).

We have 20 Enrolled Nurses working in the unit of which most of us are involved in other responsibilities such as: Document Control, H&S Rep, Reassessments, IP&C Link Rep, Gold HH Auditors, Rosters, Carer Training, NZNO Delegates, Section Chair and Committee and National Committee. We also have a high uptake of PDRP.

We also have our on Urodynamics team on site which includes Enrolled Nurses. The team that work in Urodynamics deal with VCMG's, SPC Insertions, Bladder Stone removal, COC and BWO.

# The Challenge of Change: Quality & Infection Control

## **Introduction:**


I am an Enrolled Nurse: I am Document Controller for BSU; I do the rosters for the 84 BSU staff (RN,EN, HCA); I am one of the IP&C Link reps; I am a Gold Hand Hygiene Auditor; I am an NZNO Workplace Delegate. Whew, Enrolled Nurses can do so much! I work .6fte, with .4 being in my role as Document Controller. The principal objective of this position is to ensure documentation required for compliance with the Burwood Hospital Quality Systems is maintained, updated and audited. All my roles focus on improving the patient journey.


## My role covers:


- Document Control
- Rosters
- Infection prevention and control
- Audits
- Education

# Maree Hurst Document Controller Burwood Spinal Unit

bears of warms conduct the free land







## **Conclusion:**

All of my roles are not for everyone (I have had people roll their eyes at the mention of them), but I personally find them very rewarding. To be part of a process that facilitates improving outcomes for patients and staff is challenging, but it does bring about change! My roles complement each other and I am grateful that I have been given these opportunities to challenge myself as they have helped me to grow in confidence and professionally.

## The Challenge of Change: Transitional Rehabilitation

## **Introduction:**

Rehab after a SCI, like all injuries or illness it is not a choice it just happens which brings with it challenges. How to deal with life not as you've known it but a new way to life in a chair never to walk/run or even move if a high level tetraplegic. A new life for the SCI person, and for the family/whanau and friends to enrich a new beginning to achieve independence and happiness.


## My Role Covers:

- Continuing education
- Empowering Independence
- Problem Solving
- Career Training
- Supporting Patient/Whanau
- Discharge Planning
- Documentation











## **Conclusion:**

TR is patient focused, to give them the optimal experience to empower the patient to face the biggest challenge of change, a different life, but a good life in a chair.

# The Challenge of Change: Night Nurse

#### Introduction:


Night staff in the Burwood Spinal Unit consists of 2 RNs, 1 Enrolled Nurse on the ward, I Enrolled Nurse working in the Urology area 1 working in the TR unit & a HCA.

I began in the Burwood Spinal Unit just over 30 years ago and have been working 15 years of that on night shift. My role began working 1900-2300 hours part time shifts assisting patients to bed. My challenge was then to work 8 hour night shifts and to learn new skills within my scope of practice.

## My Role Covers:

- Education
- Night time turning/Skin Assessment
- Medications eg: Antibiotic, Analgesia, Sedation
- Documentation eg: FBC, Night Turning Regeime,
- Orientation for pool staff and casuals unfamiliar to Spinal
- Continuity of care for night shift







### **Conclusion:**

Overall being a Night Nurse has just as many Challenges as any other shift. The shift can start off all calm and quiet then next minute we could be calling the CTC. We are soon to have trials of a new communication system for patients to request assistance called Alexa, another challenge of change to look forward to.

Thank you

The Challenge of Change:
Nursing a Ventilated
Patient with a SCI.

## **Introduction:**

Over the past 12 months our CNM has initiated Enrolled Nurses working with Ventilated Patients. This has been a great opportunity for Enrolled Nurses to challenge their thinking and to be able to work at the top end of their scope of practice.

As an Enrolled Nurse I have been assigned full care to the patient who is ventilated under the direction of the Registered Nurse. This has enabled me to work at the top end of my scope of practice.

Nursing a patient who is a ventilator dependent patient with tetraplegia can be a challenge. The challenges that come with this need to be addressed in order to achieve the best outcome for that patient.

Not all ventilator dependent patients with tetraplegia are the same. Each patient has specific individualised parameters which will differ from one patient to another. These patients have required either permanent or a prolonged period of ventilation prior to weaning and decannulation. Each ventilated patient has their own prescription for the ventilator settings which are set by the doctors and can only be changed by the doctors.

## **My Role Covers:**

- Assessment
- Tracheostomy/Suctioning
- Weaning
- Decannulation





Patient Label

**Burwood Spinal Unit** 

#### Ventilator Parameters Prescription Puritan Bennett 560 VC or V A/C

	Sheet to be av	ailable on Clipboard. DO NOT REMOVE
	Mode Prescribed	Volume Control VC or Volume Assist Control V A/C
	Vt (tidal volume) - Cuff up	
	Vt (tidal volume) - Cuff down	
	PEEP	
	Ramp so 5	
	Rate (Breath Rate Prescribed)	
	Insp Time	
	I Sens (Sensitivity or Trigger)	
	Sigh	
	Sigh Vt/Sigh Rate	Vt Rate
	Oxygen Prescribed	
larm Settings	PIP cmH <sub>2</sub> 0 (High Pressure Limit) - Min	
darm Settings	PIP cmH <sub>2</sub> 0 (Low Pressure Limit) - Max	
	Vte ml (tidal volume expired) – Min*	
	Vte ml (tidal volume expired) – Max*	
	Rtot bpm (Breath Rate) – Min	
	1	
	Rtot bpm (Breath Rate) - Max	
	FiO2 – Max (only if 0 <sub>2</sub> sensor insitu)	
	FiO2 – Min (only if 0 <sub>2</sub> sensor insitu)	
Date:	Tracheostomy Type and Size	
ignature:		
Designation:		
	*NA if Single Limb Circuit	
	Mode Prescribed	Volume Control VC or Volume Assist Control V A/C
	Vt (tidal volume) – Cuff up	
	Vt (tidal volume) - Cuff down	
	PEEP	
	Ramp so s	**************************************
	Rate (Breath Rate Prescribed)	
	Insp Time	
	I Sens (Sensitivity or Trigger)	
	Sigh	
	Sigh Vt/Sigh Rate	Vt Rate
	Sigh Vt/Sigh Rate Oxygen Prescribed	Vt Rate
Jarm Settings	Oxygen Prescribed	Vt Rate
Alarm Settings	Oxygen Prescribed PIP cmH <sub>2</sub> 0 (High Pressure Limit) - Min	Vt Rate
Alarm Settings	Oxygen Prescribed PIP cmH20 (High Pressure Limit) - Min PIP cmH20 (High Pressure Limit) - Max	Vt Rate
Marm Settings	Oxygen Prescribed PIP cmH <sub>2</sub> 0 (High Pressure Limit) - Min PIP cmH <sub>2</sub> 0 (High Pressure Limit) - Max Vte ml (tidal volume expired) – Min*	Vt Rate
Alarm Settings	Oxygen Prescribed PIP cmH <sub>2</sub> 0 (High Pressure Limit) - Min PIP cmH <sub>2</sub> 0 (High Pressure Limit) - Max Vte ml (tidal volume expired) - Min* Vte ml (tidal volume expired) - Max*	Vt Rate
Alarm Settings	Oxygen Prescribed PIP cmH <sub>2</sub> 0 (High Pressure Limit) - Min PIP cmH <sub>2</sub> 0 (High Pressure Limit) - Max Vte ml (tidal volume expired) - Min* Vte ml (tidal volume expired) - Max* Rtot bpm (Breath Rate) - Min	Vt Rate
Alarm Settings	Oxygen Prescribed PIP cmH <sub>2</sub> 0 (High Pressure Limit) - Min PIP cmH <sub>2</sub> 0 (High Pressure Limit) - Max Vte ml (tidal volume expired) - Min* Vte ml (tidal volume expired) - Max* Rtot bpm (Breath Rate) - Min Rtot bpm (Breath Rate) - Max	Vt Rate
Alarm Settings	Oxygen Prescribed PIP cmH <sub>2</sub> 0 (High Pressure Limit) - Min PIP cmH <sub>2</sub> 0 (High Pressure Limit) - Max Vte ml (tidal volume expired) - Min* Vte ml (tidal volume expired) - Max* Rtot bpm (Breath Rate) - Min Rtot bpm (Breath Rate) - Max FiO2 - maxi (only if 0 <sub>2</sub> sensor insitu)	Vt Rate
Alarm Settings	Oxygen Prescribed PIP cmH <sub>2</sub> 0 (High Pressure Limit) - Min PIP cmH <sub>2</sub> 0 (High Pressure Limit) - Max Vte ml (tidal volume expired) - Min* Vte ml (tidal volume expired) - Max* Rtot bpm (Breath Rate) - Min Rtot bpm (Breath Rate) - Max FiO2 - maxi (only if 0 <sub>2</sub> sensor insitu) FiO2 - mini (only if 0 <sub>2</sub> sensor insitu)	Vt Rate
	Oxygen Prescribed PIP cmH <sub>2</sub> 0 (High Pressure Limit) - Min PIP cmH <sub>2</sub> 0 (High Pressure Limit) - Max Vte ml (tidal volume expired) - Min* Vte ml (tidal volume expired) - Max* Rtot bpm (Breath Rate) - Min Rtot bpm (Breath Rate) - Max FiO2 - maxi (only if 0 <sub>2</sub> sensor insitu)	Vt Rate
Alarm Settings  Date: ignature:	Oxygen Prescribed PIP cmH <sub>2</sub> 0 (High Pressure Limit) - Min PIP cmH <sub>2</sub> 0 (High Pressure Limit) - Max Vte ml (tidal volume expired) - Min* Vte ml (tidal volume expired) - Max* Rtot bpm (Breath Rate) - Min Rtot bpm (Breath Rate) - Max FiO2 - maxi (only if 0 <sub>2</sub> sensor insitu) FiO2 - mini (only if 0 <sub>2</sub> sensor insitu)	Vt Rate

0 S Т 5

#### **Canterbury**

District Health Board Te Poari Hauora ō Waitaha

Burwood Hospital Spinal Unit

	(Attach La	bel here or Complete	Details)	
NAME:		***************************************		NHI:
GENDER:	DOB:	AGE:	WARD:_	

#### **Ventilator Parameters Checklist** Puritan Bennett 560 VC or V A/C

Week Beginning:	T	MC	NC	Т	TU	ES	T	WE	Đ	T	THL	JRS	3	FF	રા	T	SA	T	Т	SL	JN
Mode Prescribed	$\top$						1			1	,		T			1			$\top$		-
Vt (tidal volume) - Cuff up	+			+	-		+			+						+			+		_
Vt (tidal volume) - Cuff down	+		-	1	-					$\top$						$\top$	_	-	$\top$		_
PEEP - Cuff up	+			+						$\top$			1			$\top$	12	1111	$\top$		_
PEEP - Cuff down	$\top$						$\top$			$\top$			_			+			+		-
Ramp Isalio S	$\top$			1			1			$\top$			1			1			+		_
Rate (Breath Rate Prescribed)	+			+	_	_	+	_		+			+	-		+			+		-
nsp Time	1			1		_	+		_	Ť			+	-		+		-	+		
Sens (Sensitivity or Trigger)	+	- 133	-	+			+	-		+	-		+			+		_	+		
Sigh	+		-	+	-		+		-	+		_	+			+			+		_
Sigh Vt	+			+	_		1			+			1			Ť	-		+		
Sigh Rate	+			+	-		+			+			+			+		-	+	)::\	_
Oxygen Prescribed	+			1		_	1			+	-		+			+		_	+		
Alarm Settings:	+		-	+			1	-		+			+		-	$^{+}$			+		
PIP cmH <sub>2</sub> 0 (High Pressure Limit) - Min	+			+			+			+			+	III 850		+			+		_
PIP cmH <sub>2</sub> 0 (High Pressure Limit) - Max				+			+		_	+			+			+			+		_
/te ml (tidal volume expired) - Min	+			1			+	-		+	-		+	_		+			+		-
/te (tidal volume expired) – Max	+			+			+			+			1			+			+		_
Rtot bom (Breath Rate) – Min	+	_	_	+	-	_	+	-		+	_		-			+		-	+		
Rtot bpm (Breath Rate) – Min	+			+			+	-		+			+			-	-		+		
iO2 – Min**	+	- 0		+			+			+			+			+			+		-
iO2 – Max**	+	-		+			+			+		_	+	_		+			+		-
entilator Circuit Check (visual)	+		_				+	_	_	+			+		_	+	-		+		-
Paily / Weekly Changes:	+			_			1			_			_			_	_	_			-
atheter Mount - daily	+			_	_		Т			1		-	Т	-	_	Т		_	T-		_
IME - daily	+		_	+		-	+	-		+			+			-			+		
ME Booster – as documented	10	omp	loto	135	F103		-	11.3	917.5	1	-Pie		1500	(+) -	- 1		777.5	el d	1	A Dest	7.76
ircuit - fortnightly	1	Jinp	icte	1000			-		_	-	-1 10		-			- 32	1.16		_	e divising	1,000
act/Viral Filter/s (circuit - green)	+-			1 157	and ye			- 614.		-	L III	_	+			1 500	41.5	- 4	-		APPROX
ine Particle Filter – weekly check	+	-		1000		-	-	211	-	-	till.		-	24.1		23	12.2		1100	1 x 7	28.23
racheostomy: Type	+		201	2.47		CONT.	1004	17.1.10	31007	1152	84.001	Code in	191.50	SPACE	0.000	200	1000	4.7	1 300		
ize	+		_	1			Т			T		_	Т			Т		_	Т		
uff Pressure	╁			+		-	$\vdash$	_		$\vdash$		-	-	-	_	-		-	+	-	-
racheostomy Dressing	✝		-	1		-	$\vdash$			+			-		_	1			+		-
racheostomy Inner	+			-	77		-			$\vdash$			-				-		+		_
uction Catheter Size	╁		_							1			$\vdash$					_	+		
esus Bag	+		_			_	+			-			-			-		_	+	_	_
ebuliser: Daily Rinse	+		-	-			-	- 12		1	_	_	-	-		-	-	_	+		-
nange	t		-	115.1	41.	121	2.69	r.		1.50			11.5		10	*:1	1 1	11	1.4	QJE]	W.
ower Supply: Mains	To	inc	lude															planty	Line	20513	934
ternal Battery	T,	1110		un	Jul		1			T	-113	J., (C	T	- 9		1			Т		_
ternal Battery	+			_							_		_		-			_	1	-	_
entilator Stand - Cleaning	T																_		$\vdash$	_	
ent Trolley Tidy & Restock	1	-	_							1									Т		
ipplies - Order as necessary	1	100 m	commit	Second	wane.	2220000		155													makes
ate											71			1			35.11.11				_
M/PM/Nocte	am	pm	N	am	pm	N	am	pm	N	am	pm	N	am	pm	N	am	pm	N	am	pm	N
itials	-	_							_		-						_	-	1	1	

## **Conclusion:**

Nursing a ventilator dependent patient with tetraplegia is a Challenge of Change, Not only for the Nurse but for the patient as well. I am grateful that I have been given the opportunity to challenge my thinking and are able to work at the top end of my scope of practice.

The key thing to remember, it is essential that the "patient" remains your focus for clinical assessment and not "the ventilator".

At the **Burwood Spinal Unit Enrolled Nurses** are Valued and Encouraged to work to the top of their Scope of Practice and are ready for THE CHALLENGE OF CHANGE. Thankyou for taking the time to listen to our presentation A Day in the Life of a Spinal Nurse.